### Newsletter 14 – Autumn Term



#### This Week's Events

Date	School Events	International Events
Monday 4 <sup>th</sup> January		
Tuesday 5 <sup>th</sup> January	Y4 Forest School	
Wednesday 6 <sup>th</sup> January		Epiphany
Thursday 7 <sup>th</sup> January		
Friday 8 <sup>th</sup> January		
Advanced Notice:	Clubs will start wc 10 <sup>th</sup> January 2022	
Polite Notice:	Please note the school office opens at 8.30am each morning and is manned until 4.30pm. Before and after these times, there will be no access to the Main Reception area.	

#### **We are Brilliant Winners**

KS1: Leo, Robyn, Tom

KS2: Harry, Natalia, Adrian, Alfie, Neo

#### The Hub

The Hub children have taken part in lots of Christmas activities this week. The have modelled and painted Christmas decorations, made cakes and Christmas cards and packed up their own bags of magic reindeer food. As much as getting messy was lots of fun, some of the children seemed more excited about helping to clean up!















#### **Nursery**

This week we have been very busy doing lots of different Christmas activites. We have made Christmas cards, tree decorations, candy canes and some very special food for Santa's reindeer. We have also been learning some lovely new Christmas songs which we will be sharing with you via Tapestry!









#### **Reception**

This week the children had a walk to the post box to post their Christmas cards. They have also been rehearsing some Christmas songs ready to perform in front of the Nursery children on Friday, these will be shared with you all via Tapestry. We certainly ended the term on a high by going on our first school trip to the Pantomime, the children laughed and danced throughout!









#### Year 1

This week, Year 1 have been learning about rules in different situations as part of their PSHE lessons. They discussed the rules we have at school and why we need them. We then learnt the special rules to follow when crossing the road and how to keep safe at home.







#### Year 2

This week, the Year 2 children have been having lots of fun coding the Beebots. They were given different algorithms to follow and had to work out which house it took the Beebot to.










#### Year 3

This week in Geography, Year 3 wrote postcards as if they were in Alaska experiencing the summer or winter solstice. We wrote them on PurpleMash and stuck them into our books.






#### Year 4

Year 4 would love to wish everyone a Merry Christmas and a happy and safe new year. In our RE lessons, we have been looking at Christmas. We finished our half term by creating a Christingle and looking at what it symbolises for all Christians.



#### Year 5

In maths this week, year 5 have been learning about perimeter. Towards the end of the week, the children enjoyed degigning a workshop for Father Christmas using what they had learnt.





#### Year 6

Year 6 finished their history topic by learning about the Christmas truce in WW1. The children then reenacted what it might have been like.



#### Y1 Gymastics workshop at LS Gymnastics

As part of their gymnastics unit Year 1 have been invited to take part in a gymnastics workshop at LS Gymnastics Crewe Academy. Classes will be going during school hours and children will be transported to and from LS Gymnastics Crewe Academy by coach, accompanied by members of staff. This is a fantastic opportunity for our children to experience specialist coaching in gymnastics and in a high-quality gymnastics setting.

Thursday 6th January-Thursday 20th January 1A Mrs Dean 1pm-2:30pm

Thursday 27th January-Thursday 17th February 1B Miss Nicholas 1pm-2:30pm

#### **Year 5 Swimming**

All Year 5 children will be going swimming after Christmas as part of the national PE curriculum. The sessions will begin on the afternoon of Tuesday 11<sup>th</sup> January and will end on Tuesday 15<sup>th</sup> February.

The children will be travelling, by coach, to the Crewe Lifestyle Centre, accompanied by members of the Year 5 team. Your child will need to bring in their **swimming costume/shorts and a towel**.



**Year 4 Forest School** 

After half term Year 4 will be taking part in forest school activities. Can Y4 parents and carers please send their children in with some old/warm clothes and footwear in a plastic bag for their forest school session which will take place on Tuesday afternoons.

#### After school clubs

After school clubs will return from Monday 10<sup>th</sup> January-Thursday 17<sup>th</sup> February 2022. **All clubs are free of charge.** If your child is interested in taking part in any of our clubs, please sign them up through Arbor from 4:30pm on Tuesday 4<sup>th</sup> January. Please note, children who were signed up for clubs in the Autumn term will need to sign up again for the Spring term. Miss Sophie, our dance club provider will be beginning her maternity leave after Christmas so Gymnastics is now available to our Y1 children and cricket to our Y2 children.

Our club days and times are:

#### Year 1 Gymnastics Club with Jasmine and Alisha Evanson from Cheshire Gymnastics

#### Friday 3:05-4pm







Year 2 Cricket with Harry from Cheshire Cricket Coaching

Wednesday 3:05-4pm







Cricket with Harry is for boys and girls who would like to to develop their skills and who enjoy playing fun games with their friends.

Year 3 Dodgeball Club with The Sports Coaching Company

Friday 3:05-4:15pm

Year 4 Dodgeball Club with The Sports Coaching Company

Thursday 3:05-4:15pm

Year 6 Dodgeball with Mrs Adamczyk

Monday 3:05-4:15pm

Year 5 Dodgeball with Mrs Adamczyk


Tuesday 3:05-4:15pm



Dodgeball is a team sport in which players on two teams try to throw balls and hit opponents, while avoiding being hit themselves. Children will be active, enjoy playing with friends and will have fun!

Please ensure that ALL children are collected from clubs outside the main reception on time.

#### **British Values**





# What Parents and Carers Need to Know about

On any social media platform, you'll often come across links to genuine-looking websites. They might include an exclusive offer for one of your favourite shops or invite you to complete a quiz in return for a particular reward. In some cases, clicking on these links takes you to a fake website where you are asked to provide your personal details. The whole enterprise is a ploy to capture sensitive details, such as your email address and password, which the scammers then exploit at your expense.

#### Clickjacking for fake rewards

Here, the attacker tries to lure you into clicking a link by offering something in return, such as a free gif for completing a survey. However, when the link is clicked, it collects the details of whoever fills out the survey. This might include full names, addresses, phone numbers and email addresses. Scammers could use these to hack into your other accounts or simply sell your data to other criminals.

#### Malicious app downloads

Some cybercriminals design software that appears genuine or helpful (and is normally free) but has been created to steal your personal information. There may be a pop-up ad encouraging you to download and install the app. Once the app is downloaded, the attacker can see any personal credentials you enter, and could then use this information for their own gain.

#### 'Payment first' scams

Prevalent on sites such as Depop, these scams have spread to Facebook since it added the Mar ket place feature. A user lists an item for sale and requests payment up front. Most online stores work this way, but the crucial difference is that scammers ask for payment via PayPal friends and family – not goods and services. This means you can't dispute the payment the scammer keeps your money, and you never receive the item.

#### Threats disguised as quizzes

Most quizzes on social media seem harmiess, but many come with hidden threats. When you submit your answers, you're also agreeing to terms and conditions which — in some cases — allow the quiz developer to sell your details to third parties. This puts you at greater risk of phishing attacks and spam advertising emails. It might also give the app permission to use information from your profile.

#### Untrustworthy URLs

07

It's common on social media for URLs in posts to be shortened (to meet Nuitter's character count, for instance). This may seem harmiess, but it opens an avenue of attack for scammer swho may be disguising a malicious link as legitimate. These links can install mehare on the victim's device, which could lead to passwords being stolen or seven be the precursor to ransomware attacks.

#### Angler phishing scams

Using a take corporate social media account, the scammer pretends to be from customer services. When someone compolains about customer service on social media, the fake account messages them asking for their name, phone number and email. If the user provides this info, they are directed to a take website where they enter their login details. The attacker can then steal their credentals or infect their device with malware.

#### Advice For Parents & Carers

#### Set strong passwords

#### Avoid opening suspicious emails

When you get an email, always check the sender's address before opening it. If it's an unexpected email and the sender is a stranger, mark it as junk (in case they try ogain in future) and simply delete it. They could be a scanmer who's simply seen your email address an your

#### Review your privacy settings

#### Choose trusted download sources

or the App St ecognise so

#### Protect your personal information

#### Install anti-virus software

her key tip is to ensure that you have ro ble virus protection installed on any of y upport it. Anti-virus programmes will gainst cyber-attacks by latenties will loads a relations.

#### Meet Our Expert

Formed in 2016, Kryptokloud provides cyber security and resilience solutions to its customers. With offices in the UK, the company offers managed service operational packages including cyber security monitoring and testing, risk audit, threat intelligence and incident response.





\*



www.nationalonlinesafety.com







Users of this guide do so at their own discretion. No liability is entered into, Current as of the date of release: 15.09,2021





#### **The Dummy Elves are Coming to Town!**

Children, the elves need your help! Lots of baby elves have been born this year and there are not enough dummies to go around! If you have a dummy that you are too grown up for now, please can you send it to the North Pole? Our Dummy Elves will be visiting very soon, please leave your dummies out for them to collect.



Decorate a gift box/gift bag Your child can use pens, paint, stickers and other craft materials to decorate a box/bag. Place the dummy inside before leaving it out for the elves to find.



The Works

**Dummy bauble** - Place their dummy inside a hollow plastic bauble. Your child can use craft materials to decorate and fill. Or you could tie a ribbon to the dummy before hanging it on the Christmas tree.

**Gift for Santa** Use wrapping paper, ribbon, bows, string, labels, tape etc and support your child to wrap up their dummy beautifully to put under the tree for the elves.

**Share stories** Books are a great way to introduce an idea to children. The experiences of characters are inspirational and reassuring. E.g. Just like in 'The Last Noo-Noo' by Jill Murphy, children could plant their dummies in plant pots or the garden to see if they too can grow a Noo-Noo tree!















Chat to a Specialist Speech and Language Therapist

## Talking Walk-in

Do you have concerns about your child's communication development?

Come and have a chat and get some tips from a Speech and Language Therapist. We will be available at the following Childrens Centres on

8.12.21	Sandbach	9:30 - 11:00
8.12.21	Oaktree	9:30 - 10:00
15.12.21	Oakenclough	10:00 - 11:00
16.12.21	The Brooks	10:00 - 11:00
21.12.21	Congleton	9:30 - 11:00

Find out more about how to support your child's speech and language development - www.cheshireeast.gov.uk/cheshireeastchatters

Cheshire East Chatters

Receive usefultips on what you can do to help your child at home, tailored to their unique needs

